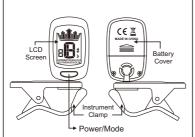
OPERATION MANUAL

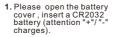
ILLUSTRATION

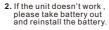


INSTALLATION OF THE BATTERY











 When the screen become dark or tuning slowly, replace a new battery in time.

Please do not arbitrarily discard the waste battery.

OPERATION

- 1. Press the power button and hold on to turn on (off) the tuner.
- 2. Press the power button continuously to select turning item out of Chromatic, Guitar, Bass, Ukulele and Violin.
- Clip on strongest vibrating part of your instrument.
- 4. When it is in tune, the backlit Turns GREEN. When it is Sharp or Flat, the backlit turns WHITE.
- 5. The unit will shut off automatically if there is no signal within 5 minutes.
- 6. the unit will self-motion memory last time your setting, if reinstall the battery, the unit automatic return to initial setting.

SPECIFICATIONS

Tuning: Chromatic, Guitar, Bass,

Ukulele, Violin

Tuning way: Clip

Tuning range :A0(27.5Hz)~C8(4186Hz)

Precision: ±1 cent

Calibration: A4=440Hz

Power: 3V ,Battery (CR2032)×1

Dimension: 69mm×48mm×24mm

Weight: 20g

Accessories: Operation manual,

1 piece battery (CR2032)